

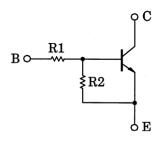
TOSHIBA Transistor Silicon NPN Epitaxial Type (PCT Process) (Bias Resistor built-in Transistor)

RN1601, RN1602, RN1603 RN1604, RN1605, RN1606

Switching, Inverter Circuit, Interface Circuit and Driver Circuit

- Including two devices in SM6 (super-mini-type with six (6) leads)
- With built-in bias resistors •
- Simplified circuit design
- Reduce a quantity of parts and manufacturing process and miniaturize equipment.
- Various resistance values are available to suit various circuit designs.
- Complementary to RN2601 to RN2606

Equivalent Circuit and Bias Resistor Values



Part No.	R1 (kΩ)	R2 (kΩ)
RN1601	4.7	4.7
RN1602	10	10
RN1603	22	22
RN1604	47	47
RN1605	2.2	47
RN1606	4.7	47

Unit: mm +0.22.8-0.3+0.21.6-0.10.95 1 1.9 ± 0.2 2.9 ± 0.2 $\frac{1}{2}$ 0.95 0.0 1. EMITTER 1 (E1) 2. BASE 1 3. COLLECTOR 2 (B1) (C2) 4. EMITTER 2 (E2) 5. BASE 2 (B2) 6. COLLECTOR 1 (C1) SM6 JEDEC JEITA TOSHIBA 2-3N1A

Weight: 15mg (typ.)

Start of commercial production 1988-11

Absolute Maximum Ratings (Ta = 25°C) (Q1, Q2 Common)

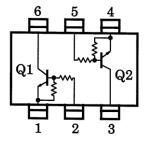
Characteristi	Symbol	Rating	Unit		
Collector-base voltage	RN1601 to 1606	Vсво	50	V	
Collector-emitter voltage		VCEO	50	V	
Emitter-base voltage	RN1601 to 1604	Vebo	10	V	
	RN1605, 1606	VEBO	5		
Collector current		lc	100	mA	
Collector power dissipation	RN1601 to 1606	Pc*	300	mW	
Junction temperature		Тј	150	°C	
Storage temperature range		T _{stg}	-55 to150	°C	

Note: Using continuously under heavy loads (e.g. the application of high temperature/current/voltage and the significant change in temperature, etc.) may cause this product to decrease in the reliability significantly even if the operating conditions (i.e. operating temperature/current/voltage, etc.) are within the absolute maximum ratings.

Please design the appropriate reliability upon reviewing the Toshiba Semiconductor Reliability Handbook ("Handling Precautions"/"Derating Concept and Methods") and individual reliability data (i.e. reliability test report and estimated failure rate, etc).

*Total rating

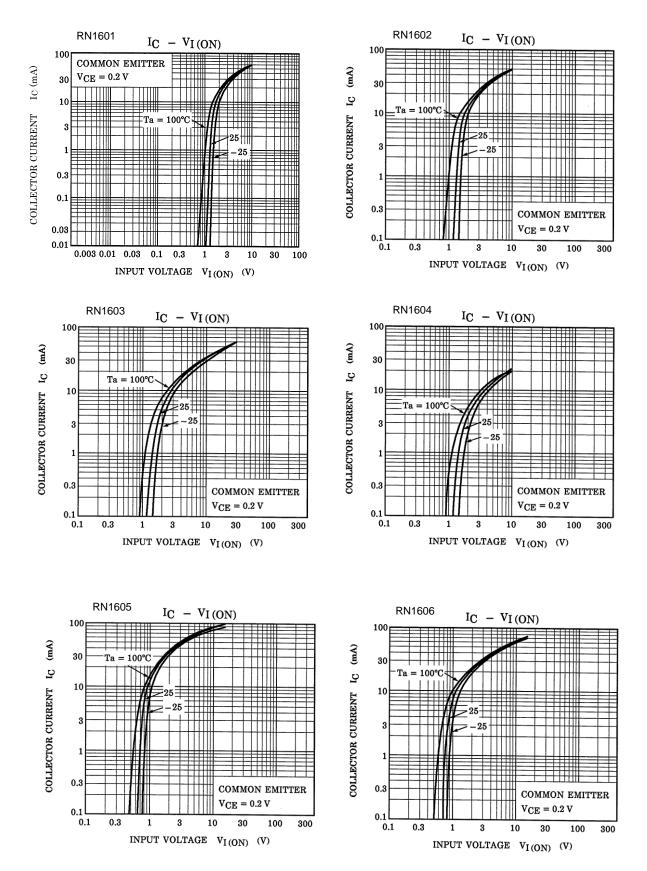
Internal Circuit (Top View)



Electrical Characteristics (Ta = 25°C) (Q1, Q2 Common)

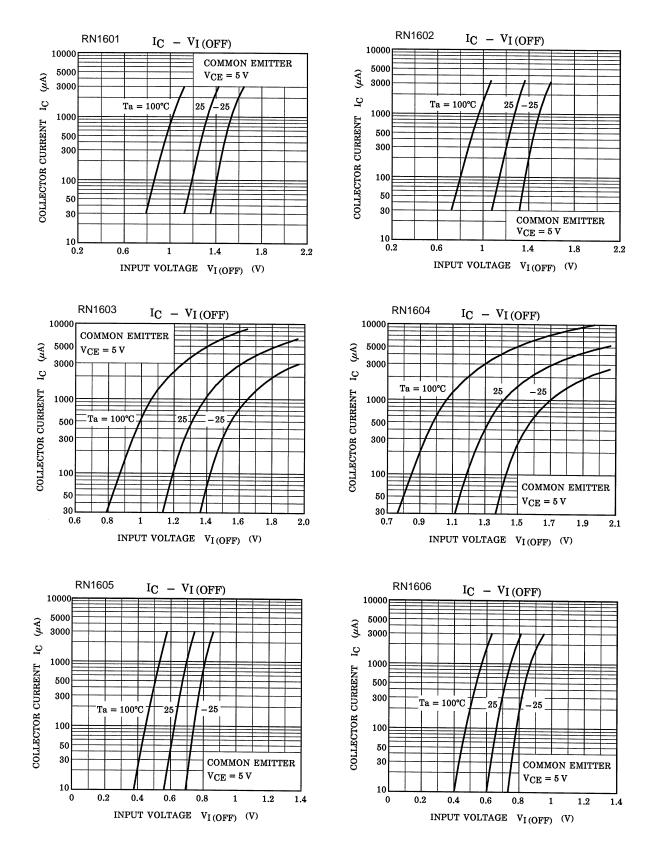
Characteristic		Symbol	Test Condition	Min	Тур.	Max	Unit
Collector cut-off current	RN1601 to 1606	ICBO	$V_{CB} = 50 \text{ V}, \text{ I}_{E} = 0 \text{ mA}$	_	—	100	nA
		ICEO	V _{CE} = 50 V, I _B = 0 mA	_	_	500	
Emitter cut-off current	RN1601	I _{EBO}	VEB = 10 V, IC = 0 mA	0.82	_	1.52	mA
	RN1602			0.38	_	0.71	
	RN1603			0.17	_	0.33	
	RN1604			0.082	_	0.15	
	RN1605			0.078	_	0.145	
	RN1606		$V_{EB} = 5 V, I_C = 0 mA$	0.074	_	0.138	
	RN1601			30	—	_	
	RN1602			50	_	_	
	RN1603			70	_	_	
DC current gain	RN1604	hfe	Vce = 5 V, Ic = 10 mA	80	_	_	
	RN1605			80	_	_	
	RN1606			80	_	_	
Collector-emitter saturation voltage	RN1601 to 1606	VCE (sat)	IC = 5 mA, IB = 0.25 mA		0.1	0.3	V
	RN1601	Vi (on)	VCE = 0.2 V, IC = 5 mA	1.1	_	2.0	V
	RN1602			1.2	_	2.4	
	RN1603			1.3	_	3.0	
Input voltage (ON)	RN1604			1.5	_	5.0	
	RN1605			0.6	_	1.1	
	RN1606			0.7	_	1.3	
	RN1601 to 1604	VI (OFF)	VCE = 5 V, IC = 0.1 mA	1.0	_	1.5	· V
Input voltage (OFF)	RN1605 to 1606			0.5	_	0.8	
Transition frequency	RN1601 to 1606	fΤ	VCE = 10 V, IC = 5 mA		250	—	MHz
Collector output capacitance	RN1601 to 1606	C _{ob}	V _{CB} = 10 V, I _E = 0 mA,f = 1 MHz		3	6	pF
	RN1601	R1	_	3.29	4.7	6.11	
	RN1602			7	10	13	kΩ
Input resistance	RN1603			15.4	22	28.6	
	RN1604			32.9	47	61.1	
	RN1605			1.54	2.2	2.86	
	RN1606			3.29	4.7	6.11	
Resistance ratio	RN1601 to 1604	R1/R2	_	0.9	1.0	1.1	
	RN1605			0.0421	0.0468	0.0515	
	RN1606			0.09	0.1	0.11	

Characteristics curves (Q1, Q2 Common)



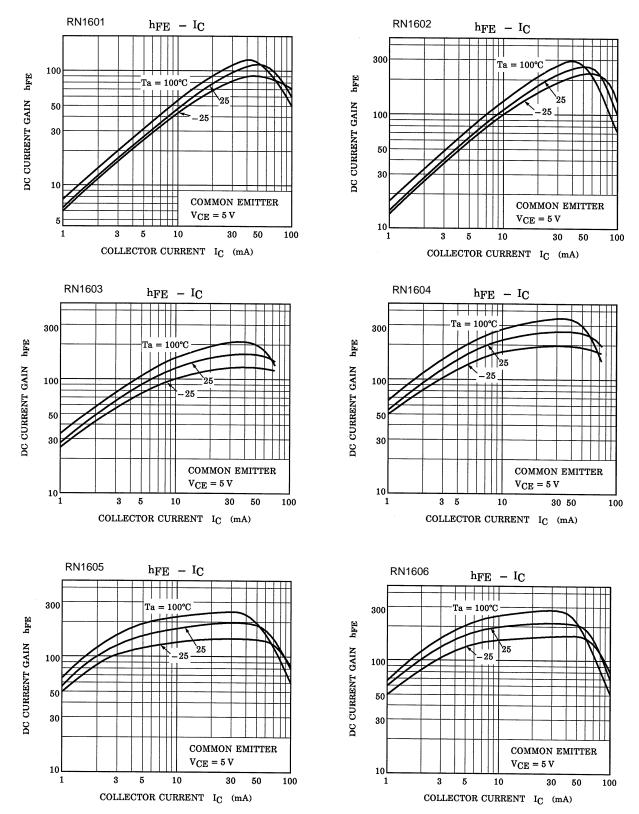
The above characteristics curves are presented for reference only and not guaranteed by production test, unless otherwise noted.

Characteristics curves (Q1, Q2 Common)



The above characteristics curves are presented for reference only and not guaranteed by production test, unless otherwise noted.

Characteristics curves (Q1, Q2 Common)



The above characteristics curves are presented for reference only and not guaranteed by production test, unless otherwise noted.



Marking

Part No.	Marking	
RN1601	Part No.(abbreviation code)	
RN1602	Part No.(abbreviation code)	
RN1603	Part No.(abbreviation code)	
RN1604	Part No.(abbreviation code)	
RN1605	Part No.(abbreviation code)	
RN1606	Part No.(abbreviation code)	

RESTRICTIONS ON PRODUCT USE

Toshiba Corporation and its subsidiaries and affiliates are collectively referred to as "TOSHIBA". Hardware, software and systems described in this document are collectively referred to as "Product".

- TOSHIBA reserves the right to make changes to the information in this document and related Product without notice.
- This document and any information herein may not be reproduced without prior written permission from TOSHIBA. Even with TOSHIBA's written permission, reproduction is permissible only if reproduction is without alteration/omission.
- Though TOSHIBA works continually to improve Product's quality and reliability, Product can malfunction or fail. Customers are responsible for complying with safety standards and for providing adequate designs and safeguards for their hardware, software and systems which minimize risk and avoid situations in which a malfunction or failure of Product could cause loss of human life, bodily injury or damage to property, including data loss or corruption. Before customers use the Product, create designs including the Product, or incorporate the Product into their own applications, customers must also refer to and comply with (a) the latest versions of all relevant TOSHIBA information, including without limitation, this document, the specifications, the data sheets and application notes for Product and the precautions and conditions set forth in the "TOSHIBA Semiconductor Reliability Handbook" and (b) the instructions for the application with which the Product will be used with or for. Customers are solely responsible for all aspects of their own product design or applications; (b) evaluating and determining the applicability of any information contained in this document, or in charts, diagrams, programs, algorithms, sample application circuits, or any other referenced documents; and (c) validating all operating parameters for such designs and applications. TOSHIBA ASSUMES NO LIABILITY FOR CUSTOMERS' PRODUCT DESIGN OR APPLICATIONS.
- PRODUCT IS NEITHER INTENDED NOR WARRANTED FOR USE IN EQUIPMENTS OR SYSTEMS THAT REQUIRE EXTRAORDINARILY HIGH LEVELS OF QUALITY AND/OR RELIABILITY, AND/OR A MALFUNCTION OR FAILURE OF WHICH MAY CAUSE LOSS OF HUMAN LIFE, BODILY INJURY, SERIOUS PROPERTY DAMAGE AND/OR SERIOUS PUBLIC IMPACT ("UNINTENDED USE"). Except for specific applications as expressly stated in this document, Unintended Use includes, without limitation, equipment used in nuclear facilities, equipment used in the aerospace industry, lifesaving and/or life supporting medical equipment, equipment used for automobiles, trains, ships and other transportation, traffic signaling equipment, equipment used to control combustions or explosions, safety devices, elevators and escalators, and devices related to power plant. IF YOU USE PRODUCT FOR UNINTENDED USE, TOSHIBA ASSUMES NO LIABILITY FOR PRODUCT. For details, please contact your TOSHIBA sales representative or contact us via our website.
- Do not disassemble, analyze, reverse-engineer, alter, modify, translate or copy Product, whether in whole or in part.
- Product shall not be used for or incorporated into any products or systems whose manufacture, use, or sale is prohibited under any
 applicable laws or regulations.
- The information contained herein is presented only as guidance for Product use. No responsibility is assumed by TOSHIBA for any infringement of patents or any other intellectual property rights of third parties that may result from the use of Product. No license to any intellectual property right is granted by this document, whether express or implied, by estoppel or otherwise.
- ABSENT A WRITTEN SIGNED AGREEMENT, EXCEPT AS PROVIDED IN THE RELEVANT TERMS AND CONDITIONS OF SALE FOR PRODUCT, AND TO THE MAXIMUM EXTENT ALLOWABLE BY LAW, TOSHIBA (1) ASSUMES NO LIABILITY WHATSOEVER, INCLUDING WITHOUT LIMITATION, INDIRECT, CONSEQUENTIAL, SPECIAL, OR INCIDENTAL DAMAGES OR LOSS, INCLUDING WITHOUT LIMITATION, LOSS OF PROFITS, LOSS OF OPPORTUNITIES, BUSINESS INTERRUPTION AND LOSS OF DATA, AND (2) DISCLAIMS ANY AND ALL EXPRESS OR IMPLIED WARRANTIES AND CONDITIONS RELATED TO SALE, USE OF PRODUCT, OR INFORMATION, INCLUDING WARRANTIES OR CONDITIONS OF MERCHANTABILITY, FITNESS FOR A PARTICULAR PURPOSE, ACCURACY OF INFORMATION, OR NONINFRINGEMENT.
- Do not use or otherwise make available Product or related software or technology for any military purposes, including without
 limitation, for the design, development, use, stockpiling or manufacturing of nuclear, chemical, or biological weapons or missile
 technology products (mass destruction weapons). Product and related software and technology may be controlled under the
 applicable export laws and regulations including, without limitation, the Japanese Foreign Exchange and Foreign Trade Law and the
 U.S. Export Administration Regulations. Export and re-export of Product or related software or technology are strictly prohibited
 except in compliance with all applicable export laws and regulations.
- Please contact your TOSHIBA sales representative for details as to environmental matters such as the RoHS compatibility of Product. Please use Product in compliance with all applicable laws and regulations that regulate the inclusion or use of controlled substances, including without limitation, the EU RoHS Directive. TOSHIBA ASSUMES NO LIABILITY FOR DAMAGES OR LOSSES OCCURRING AS A RESULT OF NONCOMPLIANCE WITH APPLICABLE LAWS AND REGULATIONS.

TOSHIBA ELECTRONIC DEVICES & STORAGE CORPORATION

https://toshiba.semicon-storage.com/